
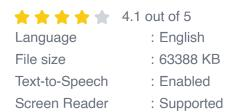
Discover the Art of Woodworking: A Comprehensive Guide to Techniques and Creations



Woodworking is an ancient craft that has been practiced for centuries. It is the art of creating objects from wood, using a variety of tools and techniques. Woodworking can be a hobby, a profession, or a lifelong passion.

Acrylic Painting Step by Step: Discover all the basics and a range of special techniques for creating your own masterpieces in acrylic (Artist's Library Book 45)





Enhanced typesetting: Enabled
Print length : 66 pages



This article will provide you with a comprehensive overview of the basics of woodworking. We will cover everything from choosing the right wood to using the proper tools and techniques. We will also discuss some of the most popular woodworking projects, and provide tips on how to get started.

Choosing the Right Wood

The first step in any woodworking project is choosing the right wood. There are many different types of wood available, each with its own unique properties. Some woods are harder than others, some are more durable, and some are more resistant to rot.

When choosing a wood for your project, you need to consider the following factors:

* The intended use of the object * The strength of the wood * The durability of the wood * The resistance of the wood to rot * The appearance of the wood

Using the Proper Tools

Once you have chosen the right wood, you need to have the proper tools to work with it. There are a variety of woodworking tools available, each with its own specific purpose. Some of the most basic woodworking tools include:

* A saw * A hammer * A chisel * A plane * A sander

In addition to these basic tools, there are also a number of specialized woodworking tools available. These tools can be used to create more complex and intricate objects.

Using the Proper Techniques

Once you have the right wood and tools, you need to use the proper techniques to create your object. There are a number of different woodworking techniques, each with its own specific purpose. Some of the most common woodworking techniques include:

* Joinery * Carving * Turning * Finishing

Joinery is the process of joining two or more pieces of wood together. There are a variety of different joinery techniques, each with its own specific strength and purpose.

Carving is the process of removing material from a piece of wood to create a desired shape. Carving can be used to create a variety of objects, from simple carvings to complex sculptures.

Turning is the process of rotating a piece of wood on a lathe to create a desired shape. Turning can be used to create a variety of objects, from simple bowls to complex furniture pieces.

Finishing is the process of applying a protective coating to a piece of wood to protect it from the elements and give it a desired appearance. Finishing can be done using a variety of different materials, including stains, paints, and varnishes.

Popular Woodworking Projects

There are a variety of different woodworking projects that you can make, from simple to complex. Some of the most popular woodworking projects include:

* Furniture * Cabinets * Toys * Picture frames * Jewelry

If you are new to woodworking, it is best to start with a simple project. This will help you learn the basics of woodworking and get a feel for the tools and materials. Once you have mastered the basics, you can move on to more complex projects.


Getting Started

If you are interested in getting started in woodworking, there are a few things you need to do. First, you need to find a place to work. You can work in a garage, a basement, or even a spare room. Once you have a place to work, you need to gather the necessary tools and materials. Finally, you need to find a source for wood.

Once you have everything you need, you can start practicing your woodworking skills. The best way to learn is to start with a simple project and work your way up to more complex projects. There are a number of resources available to help you learn woodworking, including books, magazines, and online tutorials.

Woodworking can be a rewarding and enjoyable hobby. With a little practice, you can create beautiful and useful objects that will last for years to come.

Woodworking is a versatile and rewarding craft that can be enjoyed by people of all ages and skill levels. Whether you are interested in making simple projects or complex furniture, there is a woodworking project out there for you. With a little practice, you can create beautiful and lasting objects that will be treasured by your family and friends for years to come.



Acrylic Painting Step by Step: Discover all the basics and a range of special techniques for creating your own masterpieces in acrylic (Artist's Library Book 45)

by Tom Swimm

★★★★★ 4.1 out of 5
Language : English
File size : 63388 KB
Text-to-Speech : Enabled
Screen Reader : Supported
Enhanced typesetting : Enabled
Print length : 66 pages





Immerse Yourself in the Enchanting Realm of Nora Roberts' Three Sisters Island Trilogy

Prepare to be captivated by the spellbinding world of Nora Roberts' Three Sisters Island Trilogy, a captivating series that weaves together romance, suspense,...



Unleash the Explosive Action of Going Ballistic Combined Operations!

Prepare for an Adrenaline-Fueled Journey into the Heart of Combat Get ready to immerse yourself in a world of intense action, high-stakes...